

Views and references (1/4)

Designs

Accessories and Models and Technical details

Outlity and Sustainability

Cont



Decide.

Wilkhahn's new Decide conference chair range combines stylish, timeless design with the company's award-winning expertise in healthy, ergonomic sitting. Of which the chair's innovative 3D suspension is a typical example. Thanks to high-performance steel, used in the industry for the first time, it stimulates muscles in the back without the need for mechanical parts. With the combination of high-quality design and excellent ergonomics, Decide underscores the benefit of collaboration in offices. The wide choice of models and features makes the chair ideal for meeting and conference spaces throughout organizations. Matching the chair perfectly to the corporate design is also no problem. It goes without saying that Decide meets Wilkhahn's high standards in terms of durability and sustainability.

Decide, 296 range, design: Wilkhahn

Conference chair, model 296/5, design: Wilkhahn, at a Logon 620 range table configuration, design: Andreas Störiko



It was when the new normal prompted the dawn of hybrid work styles at the latest that offices finally became hubs of everything made possible or difficult by remote working. Nowadays, offices are places where people meet, talk, learn, interact, gain information, and take decisions. Conferences and meetings take place in all departments and hierarchies. Because these events are held on the days everyone's physically in the workplace, the time spent sitting down increases. And requirements of sitting ergonomics increase. Which is why Wilkhahn has developed a new conference chair family called Decide. It's a superior response to the new requirements of office environments.



The design of the new Decide conference chair blends in perfectly with any interior. Its timeless, crisp look and high-quality craftsmanship make it a true all-rounder in conference, meeting, or seminar spaces. Because the range is so diverse and ergonomic, Decide is the number one choice in office environments where flexibility, comfort and aesthetics are equally important.



The new Decide chair range marries Wilkhahn's design prowess when it comes to traditional conference furniture, sustainable product systems and exceptional ergonomics for healthy sitting. Just a few components and a large selection of optional features, surfaces and covers enable customization of the chair to suit preferences. As a result, a space can be upgraded to a corporate office for instance.

Decide. 296 range. Product types.



Model 296/6
Armrests without pads and with 3D suspension



Model 296/5 with a new Cyber cover, armrests without pads and with 3D suspension



Model 296/1 with armrests, a wooden armrest pad and 3D suspension



Model 296/6 with armrests, a leather pad and rocking mechanism

Views and

Designs (2/7)

Accessories and other items

Models and

Technical details

Quality and sustainabilit

Contact

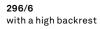
Decide. 296 range. Backrest heights.







296/5 with a medium-height backrest



Decide. 296 range. Backrest contours.

Decide's design combines blends clear geometries with outstanding comfort and support. These aspects are achieved via the ergonomic curve in the lumbar support and the comfortable upholstery of the seat and backrest shell. The models with medium-high and high backrests have sewn-in clamps to provide different support zones.





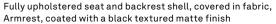
ews and Designs (4/7) Accessories and Models and Technical details Quality and other items dimensions

Decide. 296 range. Types of upholstery.

Wilkhahn

The unitary, fully upholstered seat and backrest shell offers excellent comfort thanks to the generous upholstery at the rear. In the version with soft padding, extra foam is added to the seat to make sitting even more pleasant.







Fully upholstered seat and backrest shell, with soft padding in the seat, covered with fabric, Armrest high-luster polished with embedded plastic armrest pad

The ring-shaped armrests provide comfortable, 4-cm-wide armrest pads to meet contemporary demands. Their design and position allow plenty of freedom to move at the table.



Armrest made of die-cast aluminum, coated black with textured matte finish



Armrest made of die-cast aluminum, high-luster polished with embedded armrest pad made of black through-dyed plastic



Armrest made of die-cast aluminum, matte-polished with embedded, leather-covered armrest pad



Armrest made of die-cast aluminum, coated white with a textured matte finish with an embedded armrest pad made of solid oak

Decide. 296 range. Technology.

Wilkhahn





Decide offers outstanding comfort and support due to its precision-adjustable height, elastic and ergonomically shaped backrest as well as upholstery with different support zones. The models with the innovative, three-dimensional suspension made of special high-performance steel are particularly stylish. This material, used for the first time in the furniture industry, enables the flexibility and stability required for stimu-

lating 3D movement without the need for mechanical parts. In areas where more dynamic seating is required, a rocking mechanism, whose counter pressure can be custom-adjusted via conveniently placed pull-out levers, ensures a healthy change of posture.

Decide. 296 range. Surfaces.

Wilkhahn

Base frames and armrests













Black or white coating with textured matte finish, coated with a silver satin finish, matte- or high-luster-polished aluminum $\,$

Rocking mechanism coated black, optionally polished; 3D suspension coated to color-match the base frame (high-luster polished in a silver satin finish, black or white coating with textured matte finish)

Upholstery materials (not all upholstery materials are possible for all variants)













38 Era | 47 Nova | 51 Oceanic | 54 Pitch | 56 Cyber | 60 Blend | 64 Morph















65 Re-wool | 66 Lona | 68 Kvadrat Remix 2 | 91 Kvadrat Steelcut Trio 3 | 92 Credo | 74 Leather | 87 Leather

You can find all upholstery materials and additional colors in our media center.

Armrest pads







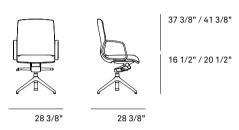


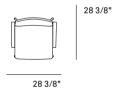


Black through-dyed plastic, leather 74 or leather 87 (in the case of fabric covers in leather 74 black, leather covers to color-match the leather), Natural oak varnished or stained black and varnished

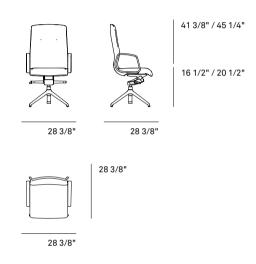
Wilkhahn

296/1






296/2



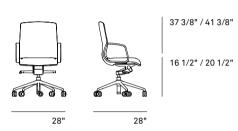


28 3/8"

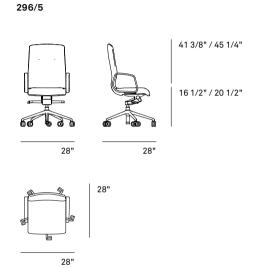


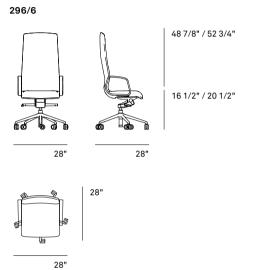
Wilkhahn

296/4









Views and Designs Accessories and Models and Technical details Quality and Correferences Other items dimensions

Decide. 296 range. Technical details.

Wilkhahn



Function

The durable conference chair fuses superior comfort with crisp design, a top quality appeal plus a wide range of models. Combined with the adjustable rocking mechanism, the shell shape of the backrest in particular means that the chair supports ergonomic dynamic sitting. Otherwise, an innovative, particularly attractive, three-dimensional rocking spring stimulates healthy movement without any mechanical parts. Three backrest heights, two frame variants, as well as four types of ring-shaped armrests and a wide range of upholstery materials ensure a wide spectrum of uses and design options for meeting spaces to boardrooms.

Base frame

Models 296/1, 296/2 and 296/3

Four-star, die-cast aluminum base, optionally coated in a silver satin finish, black or white with a textured matte finish, or high-luster or matte-polished. A DIN EN 1335-1 compliant gas lift for precision-adjustable sitting heights, black, or optionally chrome-plated when white with a textured matte finishe or high-luster polished star base. Black, multipurpose glides made of plastic for all types of flooring, on request with extra felt insert (please state when ordering).

Models 296/4, 296/5 and 296/6

Five-star, die-cast aluminum base, optionally coated in a silver satin finish, black or white with a textured matte finish, or high-luster or matte-polished. A DIN EN 1335-1 compliant gas lift for precision-adjustable sitting heights, black, or optionally chrome-plated when white with a textured matte finish or high-luster polished star base. Ring-type casters with load-dependent braking as a stylish, axle-less version, made of DIN EN 12529 compliant black polyamide as the standard version for carpets; with gray polyurethane tire for hard flooring.

Both frame versions in standard with a three-dimensional rocking mechanism made of springy high-performance steel coated black or white with a textured matte finish or a silver satin finish. Lever made of steel coated black, made of white coated steel when the star base is coated white with a textured matte finish

Optionally with a rocking mechanism with customized weight adjustment, mechanism shell made of aluminum, coated black, optionally polished when the star base is white with a textured matte finish or high-luster polish, with the top cover made of black polypropylene. Black polyamide lever for precision-adjustable height.

Seat and backrest

Unitary seat and backrest shell made of FSC-compliant, molded plywood, covered with polyurethane molded foam. Unitary covers with double saddle stitching, held in place with clamps in the cushions, replaceable. Optionally with soft padding in the seat and extra cut foam added.

Armrests

Ring-shaped armrest made of die-cast aluminum, surface the same as the frame design. Optionally with embedded armrest pad made of black, through-dyed polycarbonate, leather-covered armrest pad when the chair has fabric covers in black leather 74/99, colormatched with leather covers, or with an integrated armrest pad made of solid oak, with a natural oiled finish or stained black and varnished (please state on order).

Standards

The Decide conference chairs comply with the DIN EN 16139, DIN EN 1728 and ANSI/BIFMA X 5.1 standards.

Views and Designs Accessories and Models and Technical details Quality and contact of the references other items dimensions

Wilkhahn and sustainability





In over 100 years of its corporate history, Wilkhahn can look back on a sustainability philosophy that has grown over decades. Aspects such as durability, social fairness, environmental responsibility and cultural orientation have been evolving as corporate principles since the 1950s. Wilkhahn today is regarded internationally as a model of excellence, not only on account of its products but also because of its modern corporate philosophy. This is because the company realized early on that sustainable design should embrace environmental aspects, improve social relationships and define the cultural role of a company. This approach to the way we do business creates a bond between us and our customers throughout the world. There is surely no more rewarding task than working together for a successful future that is worth living in.

Current sustainability report with environmental statement









Views and Designs Accessories and Models and Technical details Quality and Contact

For further information please contact us!

Wilkhahn

Wilkening + Hahne GmbH+Co.KG Fritz-Hahne-Str. 8 31848 Bad Münder Germany Tel.: +49 5042 999 100 contact@wilkhahn.de www.wilkhahn.com



Roof of one of the four pavilions, which were designed by architect Frei Otto, on the Wilkhahn site. Photo: Klemens Ortmeyer